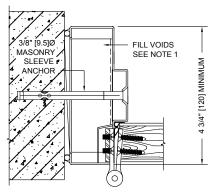
SCW



574 WEST OTTERMAN STREET POST OFFICE BOX 70 GREENSBURG, PA 15601-0070

TELEPHONE: 724-834-7300 FAX: 724-830-2871

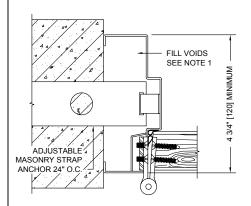
AVAILABLE SOUND CONTROL WALL ANCHORAGE SYSTEMS FOR 1-3/4" THICK WOOD ACOUSTICAL DOOR WITH DOUBLE BUBBLE PERIMETER SEALS



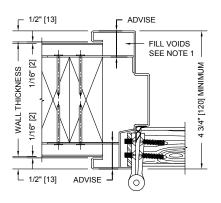
BOLT IN INSTALLATION
IN EXISTING POURED CONCRETE WALL
OR EXISTING MASONRY WALL

NOTES:

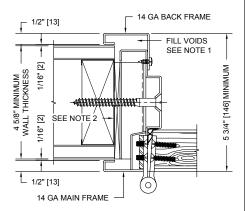
- Head and jambs of frames equipped with masonry anchors must be grouted full in field. Bolt-in type frames must have all voids in head and jambs packed with 6 to 12 pound density mineral wool and all voids between wall and frame continuously caulked.
- For anchorage systems used in all steel or wood stud wall it is recommended a structural tube or reinforced stud is run from and anchored to floor slab and ceiling structure above.



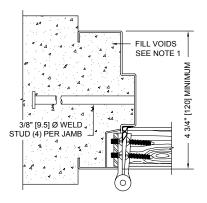
BUILT-IN INSTALLATION IN NEW MASONRY WALL



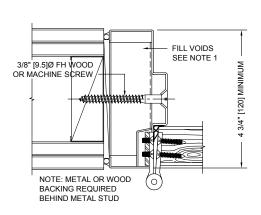
NAILING CLIP INSTALLATION IN NEW WOOD STUD WALL



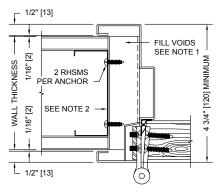
OPTIONAL SPLIT TYPE FRAME FOR BOLT IN INSTALLATION IN EXISTING STUD WALL



BUILT IN INSTALLATION
IN NEW POURED CONCRETE WALL



BOLT-IN INSTALLATION IN EXISTING STUD WALL



BUILT-IN INSTALLATION IN NEW STUD WALL

ALL DIMENSIONS BOTH IN INCHES AND MILLIMETERS